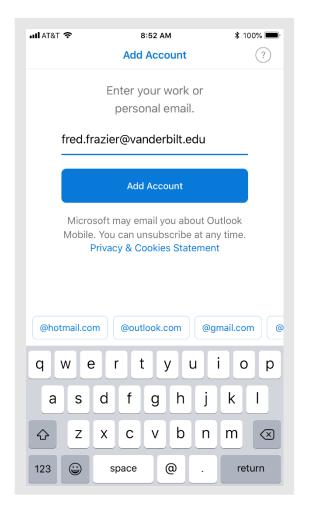
Adding your VUMC Email account to the Outlook App

VANDERBILT UNIVERSITY

MEDICAL CENTER

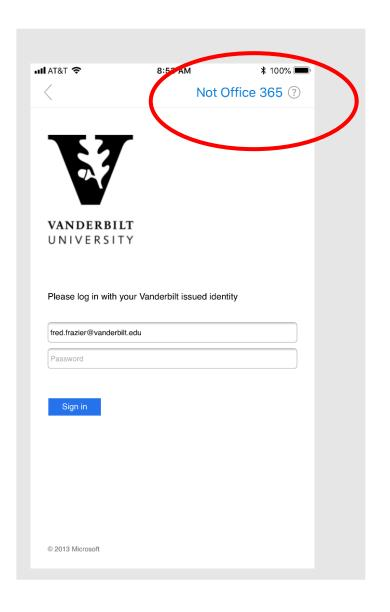
Information Technology

Enter your
 @vumc.org
 email
 address and
 click Add
 Account



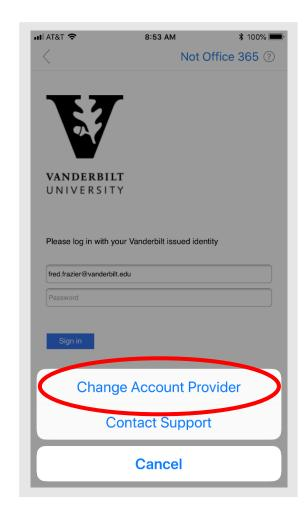


2. On the next page, do not enter your credentials as requested. Instead, click **Not Office 365** in the top right hand corner.






3. Choose Change Account Provider



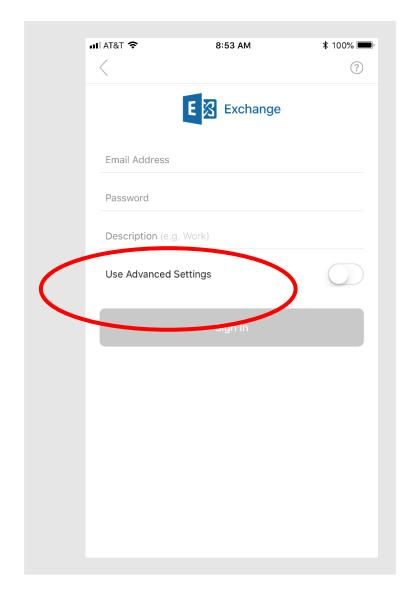


4. Select Exchange





5. Choose Use Advanced Settings



6. Fill in the following information

Email Address: @vumc.org address

Password: Password associated to VUMC VUnet ID of @vumc.org email address

<u>Description</u>: This will be the name displayed on phone when looking at accounts. This is user preference

Server: email.vumc.org

Domain: Vanderbilt

<u>Username</u>: VUMC VUnet ID to which email address entered above belongs

